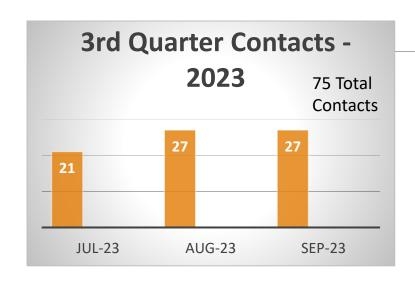


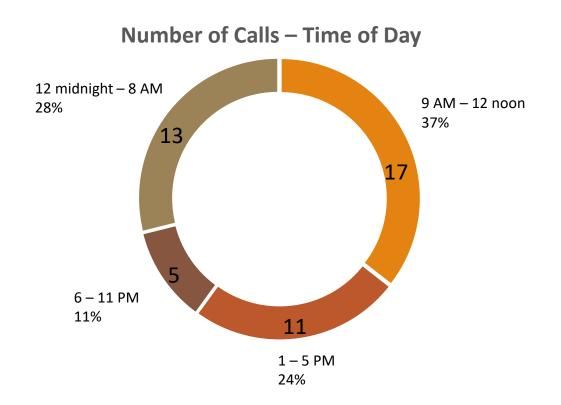
2-1-1 Total Calls – Logan County

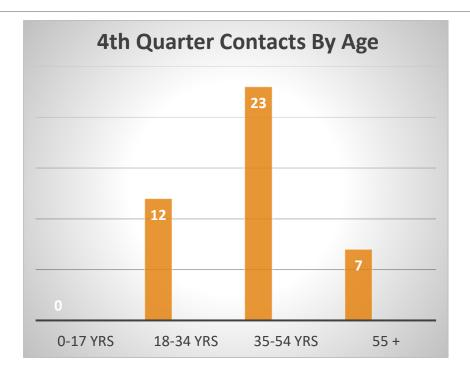




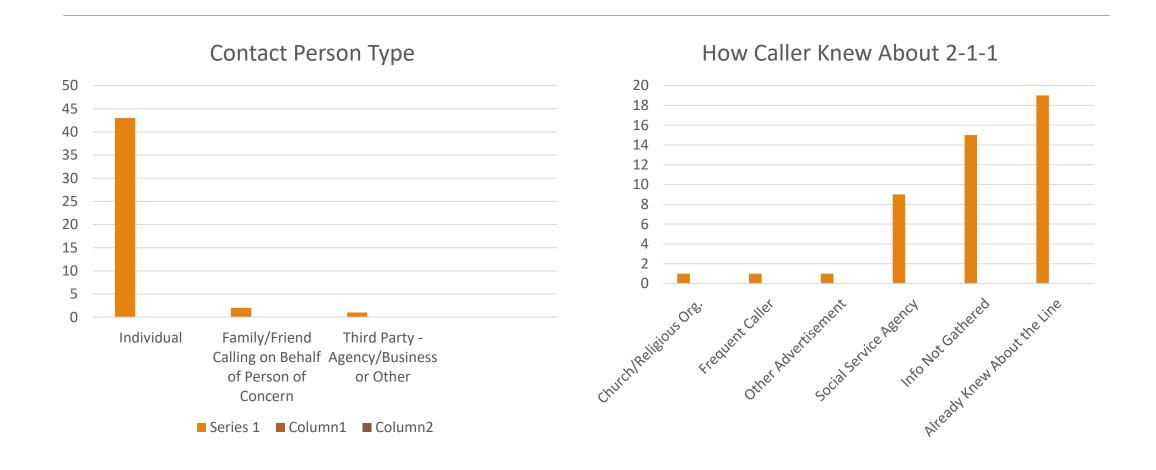


2-1-1 Calls – Logan County 2023





2-1-1 Calls – Logan County – Quarter Four 2023

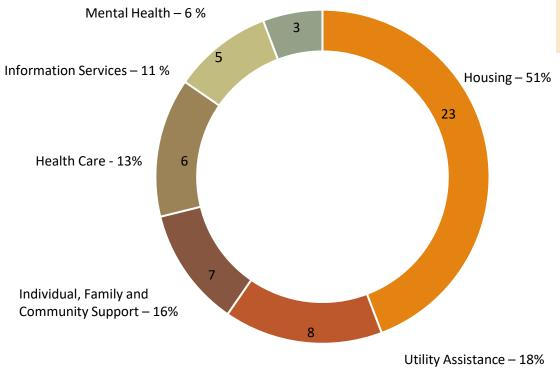


2-1-1 Calls Logan County – Quarter Four 2023

OTHER

Transportation – 4 %
Clothing/Personal Needs – 4%
Income/Support Assistance – 4%
Legal or Other Service – 4%
Disaster Services – 2%
Employment – 2 %
Food/Meals – 2%





Highest Housing Needs: Looking for Shelter – 7 Rent Assistance - 9

Unmet Needs: 7

Dental Care: 3

Homeless Motel Vouchers: 1

Hotel Vouchers: 1

Rent Payment Assistance: 1 Transportation Assistance: 1

2-1-1 Calls – Logan County – Quarter Four 2023

